

INSTRUCTIONS Code: LEPUSHPWM / LEPUSHPWMB

PWM SIGNAL GENERATORS

Device for the control of drivers with PWM signal input for dimming.

Brightness adjustment through:

-push-button (PUSH),

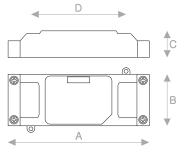
-Bluetooth signal (LÉF Lighting APP) (LEPUSHPWMB). This device integrates a relay for disconnecting the driver

primary (max 1150W). "ZERO CROSSING" function. Device for independent mounting. Electrical class protection II.

Protection degree IP20.

Plastic case.





CODICE CODE	TENSIONE DI INGRESSO INPUT VOLTAGE (Vac)	FREQUENZA DI RETE INPUT FREQUENCY (Hz)	DISCONNECTING		COMANDO	CORRENTE DI USCITA OUTPUT CURRENT	PESO	DIMENSIONI DIMENSIONS (mm)			
				(230)	COMMAND	MAX (mA)	WEIGHT (g)	Α	В	С	D
LEPUSHPWM	110-240	50	550	1150	PUSH	20	50	100	40	26	67
LEPUSHPWMB					PUSH-BLUETOOTH						

LEF Lighting APP

The features implemented are:

- -Switching on,
- -Switching off,
- -Brightness level control for each light point,
- -Minimum brightness calibration.

Other functions:

- -Grouping and controlling of multiple light points with a simple command,
- -Definition and restoration of favourite light scenarios,
- -System management from a single simplified user interface.





having different operation modes: -Single channel

- -4 synchronized channels
- -RGB (4 Channels or 4 areas)

LEF Lighting APP operation

functions may be available)

(*Depending on the device, only some

Management of 1 or 4 channels dimmer

-Dvnamic White

To install the app on an Apple or Android device:

Get a shot of the intended Qrcode in order to be automatically redirected to the LEF Lighting APP product sheet.

Android





Voltage range input: 110-240Vac

Input frequency: 50Hz Maximum current: 20mA

TECHNICAL FEATURES

Max number of dimmable electronic drivers: 10

Reversed polarity protection (RPP) Open circuit protection (OCP)

Overvoltages protection (OVP)

Operating ambient temperature: Ta -20°C ÷ 50 °C

Weight: 44g

Rev.

ATTENTION:

The product installation must be carried out by qualified Personnel.

If the device is used for purposes other than the original ones or is connected in a wrong way, LEF LIGHTING S.R.L. does not assume any responsibility for any damage



LEPUSHPWM

Reference Standards

EN 55015 EN 61000-3-2 EN 61000-3-3 EN 61347-1 EN 61347-2-13 EN 61547

EN 62493

Use QRcode to download instruction sheet on your smartphone/tablet.



PRODUCT TO BE DISPOSED DIFFERENTLY FROM URBAN WASTE













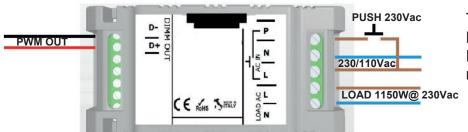




INSTRUCTIONS Code: LEPUSHPWM / LEPUSHPWMB

PWM SIGNAL GENERATORS

PUSH OPERATION (LEPUSHPWM/LEPUSHPWMB)



The device can be controlled with a PUSH-button.

Fig.1 shows the electrical connections necessary to operating the device.

Fig.1

PUSH Operating Mode

Single Click (quick pressure (<1sec))

-Turns on or off the output (ON/OFF).

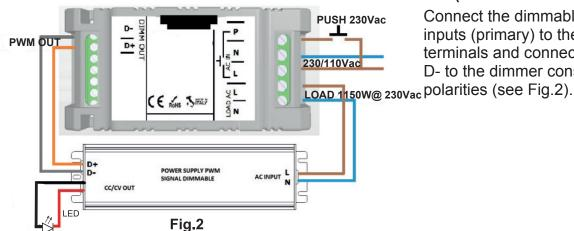
Double Click (quick pressure (<1sec))

-Sets the maximum brightness (output=100%).

Long Press (long pressure (>1sec))

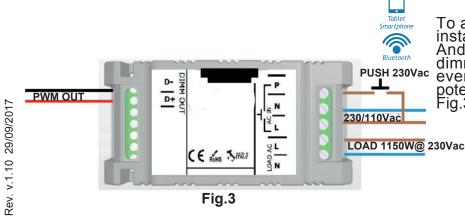
- -If the dimmer is in OFF state, sets the output to the minimum value (default=1%).
- -If the dimmer is in ON state, the long pressure allows output dimming (increase/decrease).

CONNECTION DIAGRAM WITH ELECTRONIC DRIVER (LEPUSHPWM/LEPUSHPWMB)



Connect the dimmable electronic driver inputs (primary) to the dimmer LOAD terminals and connect the inputs D+ and D- to the dimmer considering the

BLUETOOTH + PUSH MODALITY (LEPUSHPWMB)



To activate such modality, it is required to install the LEF Lighting App on the Android or iOS device selected for dimmer control and to disconnect eventual 0-10V (1-10V) signals or potentiometer connected to dimmer (see Fig.3).

BEWARE: THE DEVICE FUNCTIONS AT MAINS VOLTAGE, IT IS RECOMMENDED TO WARN TO SAFETY INDICATIONS DURING INSTALLATION.

MADE IN ITALY